


# KPMG Asset Management Platform

**Hedge Funds** 

Pioneering the automation of tax compliance and planning with innovative technology

kpmg.com



# The demands on the chief tax officer are growing

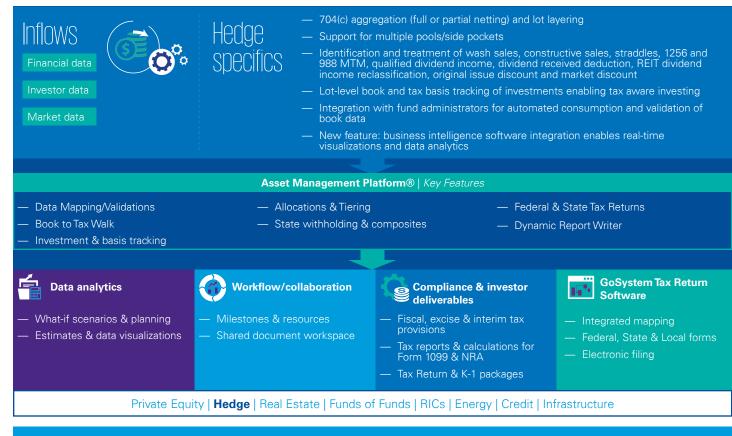
## and now technology is available to assist and enable significant improvements.

KPMG's Asset Management Platform is leading-edge technology that can help you reimagine cost-effective, innovative ways to execute tax compliance and planning. Informed by our extensive, in-depth tax knowledge of pass-through structures, our Asset Management Platform enables efficiency and transparency, and helps normalize big data so you can save time, improve accuracy, and discover new tax value-adds for your organization. Key features include:

- Complete transparency into the status of tax deliverables and the capability to drill-down into calculations (not a black box)
- Reduced risk of missing tax compliance and investor reporting deadlines
- Increased operational efficiencies across all aspects of tax compliance (data collection, updating investor/tax info, creating reports, and tax filings)
- Shared access for client, KPMG, and authorized third parties
- Reduced rework time and enhanced reporting derived from one tax technology platform supporting all major asset classes for both federal and state
- Improved decision support enabled by scenario planning, modeling, estimates, and data analytics
- Removal of constraints on business growth and profitability by replacing manual processes and legacy systems.


For additional information including a demonstration of KPMG's Asset Management Platform, take a tour of our interactive website at **visit.kpmg.us/AMP**. For insights from our Asset Management practice, visit us at **home.kpmg/us**.

# KPMG Asset Management Platform®



## Key system attributes

- Data/document sharing and collaboration
- Workflow/project task tracking
- Dynamic fund/organization chart generation
- Section 704(c) allocation and side pockets
- Allocate daily, monthly, annually or based on investor capital activity
- Automated tiering in a multi-level structure
- Integrated federal and state calculations
- Graphic data visualizations for decision support
- K-1 production and state withholding vouchers, and state composite workpapers
- Data extraction for electronic filing of federal and state tax returns



# Securities Analyzer functionality

Securities Analyzer enhances the Asset Management Platform by performing tax analysis of securities transactions, automating the associated book-to-tax adjustments necessary for tax compliance and enabling tax efficiency investing.



#### **Securities Analyzer inflows**

- Beginning-of-period holdings Security master
- Purchases and realized G/L
- End-of-period holdings
- Corporate actions
- Prior-period adjustments

### Securities Analyzer trade analysis

#### Wash sale:

Applies IRC Sec 1091 to calculate loss deferral and reversal on substantially identical securities or options to acquire the same. The analysis incorporates IRC Sec 988 bond bifurcation netting rules.

#### **Constructive sale:**

Applies IRC Sec 1259 to calculate and track deemed sale events on appreciated financial positions. The analysis considers daily trade activity.

#### Straddle:

Applies IRC Sec 1092 to calculate loss deferral and reversal on offsetting positions. Integrated basis tracking avoids duplication of loss deferral with wash sales and other tax adjustments. Supports identified and unidentified straddles.



#### Securities Analyzer dividend analysis

#### Qualified dividend, dividend received deduction:

Analyzes dividend payments for preferential tax treatment qualification under IRC Sec 1(h)(11) or IRC Sec 243

#### Calculate REIT dividend and basis adjustment:

Automates the calculation of return of capital gain, long-term capital, and IRC Sec 1250 amounts paid on REIT securities; tracks basis adjustments on securities sold and calculates the appropriate gain or loss

#### Short dividend analysis:

Analyzes when a payment made in lieu of dividends on a short position requires a cost basis adjustment under IRC Sec 263(h) and tracks the effect of such adjustment on wash sales, constructive sales, or straddles

#### 1256 Contracts:

Applies IRC Sections 1256 & 988 accordingly to calculate mark-tomarket and realized gain/(loss) on futures, options and forwards.

#### Securities Analyzer debt analysis

#### **Key features:**

- OID, market discount, and bond premium computations
- Debt with multiple embedded put and call options
- 988 income bifurcation of total gain/loss into 988 and non-988 gain/loss on disposition of principal
- Accelerated principal payments

#### **Elections**:

- Taxpayer level {bond premium offset; market discount as accrued}
- Securities instrument level {CYM; all-OID}

#### Coming soon:

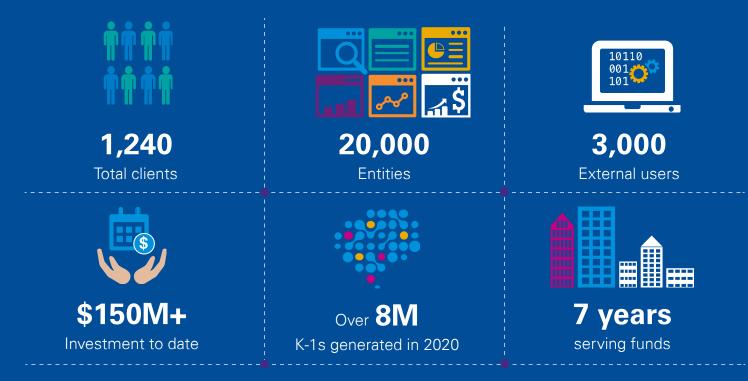
- Variable-rate debt instruments
- Multiple scheduled principal payments
- Notional principal contracts analysis

## **Securities Analyzer highlights**

- SOC 1 annual certification
- Six years in production for client deliverables
- Analyze for wash sales, REITs, constructive sales, straddles, QDI/DRD/FTC, IRC Sec 263(h), and more
- Analyze sufficiently similar securities on options, warrants, convertibles, and equities
- Interwoven cost basis and holding period analytics
- Book-to-tax adjustments flow real-time to your analysis by break period
- Client access to on-demand reports
- Process what-if portfolios for tax aware planning
- Customize reports for downstream automation

### **Metrics that matter**

KPMG's Asset Management Platform offers established performance and a depth of client engagement.





#### Our people serving you

KPMG's Asset Management Platform, coupled with the power of Securities Analyzer and our tax experience serving asset management firms can help keep your compliance, planning, and reporting on track.

The partners and professionals of KPMG's Pass-through Services practice have extensive experience helping numerous partnership, RIC, and REIT structures overcome their unique tax challenges. Working with our State and Local and Washington National Tax teams, we help you realize tax advantages and maintain compliance by adding clarity through:

- Modeling
- Transactions
- Entity formation structuring
- Tax planning
- Legislative and regulatory developments.

As part of the delivery model, a member of the tax technology team will be available to you throughout the transition planning, client onboarding, and service stages. Some of the key tasks that will be performed during your onboarding includes:

- Understanding your current process, data, and systems
- Identifying key milestones to track
- Reviewing and importing your investor and entity data
- Reviewing system-generated fund/organization charts for accuracy
- Tailoring reports to serve your management team and investor demands.

## KPMG Asset Management Platform provides:

#### Hedge allocations and securities analysis

Hedge Settings			View Analysis Settings						
		Setting Name*	WS-REIT						
Pools		Date Range*	7/1/2017		to 6/30/2018				
Pool Tag Group	Deal	* Would you li	Would you like to validate, analyze or both?						
704(c) Realized/Unrealized Realized Netting	Full Netting     Partial Netting	Valid Validate your of	ita		¢° Analyze	•			
Unrealized Pools	UGLA (1 Pool) URGA/URLA (2 Pools) Entire Book to Tax Disparity	Apply Pollow Analysis Crit Wash Sales Constructive Crossing Stor	Seles	NA PE	ek to Market				
Tax Calculation Approach	Gross Of Incentive Net Of Incentive	Straddes Identified Str Debt							

#### What-if scenario planning





#### **Business intelligence**



#### **Data Automation**

Data Automation Center		Geneva to S	Securities Analyzer (Ge	meric Fee	rd)							
* Create New Feed		FEED COMPIGN	NON CLENTFLELOCATION	CURAT	ILE ALTERY'S DETAILS	00700.7	FLE UPLOAS CONFIGURATION	SOUTHER				
Client Configuration												
Trial Balance	~	<ul> <li>Scheduler</li> </ul>										
Generic Feed	^	Exable Scheduling										
COA and TB Investion     ODA and TB SAP		* Add New Schedule										
Ceneva to Securities Analyzer		Process Day Lis										
Geneva to Securities Analyzer Import Center		Process num List										
TB Automation		PROCESS ID	<ul> <li>QUENT FLE NAME</li> </ul>		FEED TYPE		1000	· NTATO IY				
TB Reconciliation		57305	Sample, PBC, BoncMastervice Sample, PBC, Noting vice Sample, PBC, Transaction vice		Generic Feed		Geneva to Securities Analyzer	moon, seong				
		57304	Sample, PBC, BondMaster visa Sample, PBC, Holding visa Sample, PBC, Transaction visa		Generic Feed		Geneva to Securities Analyzer	Chaudhery, No				
		57266	Sample, PDC, BoncMaster vice Sample, PDC, Holding vice Sample, PDC, Disnastine vice		Generic Feed		Geneva to Securities Analyzer	moon, seong				

# Contact us

Jay D. Freedman Principal, National Hedge Fund Industry Leader T: 212-954-3693 E: jayfreedman@kpmg.com

Charles Ferentinos Partner, Tax Technology T: 201-307-8093 E: cferentinos@kpmg.com

Some or all of the services described herein may not be permissible for KPMG audit clients and their affiliates or related entities.

## kpmg.com/socialmedia



The information contained herein is of a general nature and is not intended to address the circumstances of any particular individual or entity. Although we endeavor to provide accurate and timely information, there can be no guarantee that such information is accurate as of the date it is received or that it will continue to be accurate in the future. No one should act upon such information without appropriate professional advice after a thorough examination of the particular situation.